


- Navigating Local Building Codes for Garage Door Installation
- Understanding OSHA Regulations in Garage Door Work
- Ensuring ADA Compliance with Your Garage Door
- A Guide to UL 325 Safety Standards for Garage Doors
- More

The Importance of Permits in Garage Door ReplacementHow Building Codes Influence Garage Door SelectionMeeting Safety Regulations for Your Garage DoorCommon Building Code Violations in Garage Door InstallationsRecent Updates to Garage Door RegulationsPreparing for Official Garage Door Inspections

About Us



Firstly, it's important to understand that ADA compliance focuses on making spaces accessible for all users, which includes ensuring that entranceways like garage doors are operable by individuals who may have physical limitations. This means that the force required to open or close these doors should be minimal. Choosing the right door material can improve durability and style garage door maintenance Orland Park Orland Park. Automatic or power-assisted mechanisms can significantly aid in this regard, allowing people who use wheelchairs or have limited strength to operate the doors without difficulty.

Moreover, clear space around the garage door is critical for maneuverability. The ADA recommends sufficient clearance space to accommodate those using mobility aids like wheelchairs or walkers. This involves ensuring that there is enough room for someone to approach and move through the doorway comfortably and safely.

Additionally, visibility and signaling are other key considerations under ADA requirements. Garage doors should incorporate features such as visual indicators or auditory signals to alert individuals when the door is opening or closing. This can help prevent accidents and ensure safe passage for everyone.

Another aspect of ADA compliance is proper signage. Signage around garage areas should be easily readable and placed at appropriate heights so it's visible to all users, including those who may be seated in wheelchairs.

It's also worth noting that maintaining these facilities plays a significant role in compliance. Regular maintenance ensures that automatic systems function correctly and access points remain unobstructed over time.

Ensuring ADA compliance with your garage door not only meets legal standards but also reflects a commitment to creating inclusive environments where everyone can navigate freely. By considering factors such as ease of operation, adequate clearance space, effective signaling systems, appropriate signage, and consistent maintenance practices, businesses can make meaningful strides toward greater accessibility for all individuals.

In conclusion, while complying with ADA requirements might seem complex initially, focusing on these fundamental aspects can significantly enhance accessibility within any facility equipped with garage doors. By doing so, you contribute positively towards fostering an inclusive society where barriers are minimized and opportunities maximized for every individual regardless of ability level.

Ensuring ADA Compliance with your garage door is not merely about adhering to regulations; it's about fostering an environment of accessibility and inclusivity for everyone. The Americans with Disabilities Act (ADA) sets forth guidelines that ensure equal access and convenience for individuals, regardless of their physical capabilities. When it comes to garage doors, integrating key ADA-compliant features can transform barriers into gateways, enabling seamless transition and functionality.

One of the primary features of an ADA-compliant garage door is its ease of operation. Traditional garage doors often require significant strength or dexterity to open and close manually. However, ADA standards emphasize automation. A motorized system with remote controls or wall-mounted push buttons makes operation effortless for individuals who might struggle with manual mechanisms. These systems should be designed to operate smoothly, quietly, and reliably to accommodate users with varying needs.

Another critical aspect is the height and reachability of control mechanisms. The ADA specifies that switches must be installed at a height accessible to wheelchair users-no more than 48 inches above the floor. This ensures that all individuals can easily access controls without assistance. Additionally, any buttons or switches should be easy to press, requiring minimal pressure.

Safety sensors are also a vital component of ADA compliance in garage doors. These sensors detect obstacles in the path of a closing door and automatically reverse the motion if something is detected, preventing accidents and injuries. For those who may have slower reaction times or mobility challenges, these sensors provide an extra layer of security.

The width of the garage door itself must also be considered in terms of accessibility. An ideal design would allow enough space for wheelchairs and other mobility devices to pass through comfortably without obstruction.

Lastly, signage and instructions should be clear and straightforward for all users. This includes using large print where possible and incorporating Braille text on control panels for those with visual impairments.

Ensuring ADA Compliance with Your Garage Door - garage

1. basketball

2. English3. washer
Incorporating these key features not only ensures compliance but also enhances the usability and safety of garage spaces for everyone. By prioritizing accessibility in design choices, we create environments that respect diversity in ability levels while promoting independence for all users.
Ultimately, adopting ADA-compliant practices when selecting or updating a garage door aligns with broader societal efforts to recognize accessibility as a fundamental right rather than a mere convenience-transforming our homes into welcoming spaces that reflect the values of inclusion at the core.
Posted by on

Posted by on			
Posted by on			

Steps to Research and Verify Local Building Code Requirements

Ensuring American Disabilities Act (ADA) compliance for your garage door is an essential aspect of creating an inclusive and accessible environment. While many people might overlook their garage door in terms of accessibility, it plays a crucial role, especially for individuals with disabilities. Assessing your current garage door for compliance involves a series of thoughtful steps designed to ensure ease of use, safety, and convenience for everyone.

The first step in assessing your garage door's ADA compliance is to understand the specific requirements set forth by the ADA. These regulations are designed to eliminate barriers and improve accessibility for individuals with disabilities. Familiarizing yourself with these standards will provide you with a clear framework against which you can evaluate your existing setup. Key elements include ensuring that the door operates smoothly, requires minimal force to open or close, and offers sufficient clearance space.

After acquiring knowledge about the ADA requirements, conduct a detailed inspection of your garage door's physical features. Check whether the entryway is wide enough to accommodate wheelchairs or other mobility devices comfortably. A standard measurement often used as a guideline is at least 32 inches of clear opening width. Also, assess if there is adequate headroom and maneuvering space around the entrance.


The next focus should be on the operational aspects of the garage door. The mechanism should allow for easy operation without requiring significant strength or dexterity-consider installing automatic openers if they are not already in place. Automatic systems can significantly enhance accessibility by allowing users to operate doors through remote controls or wall-mounted switches positioned at accessible heights.

Lighting also plays an important role in ensuring accessibility. Adequate lighting around the garage area enhances visibility and safety for all users but is particularly beneficial for those with visual impairments. Ensure that light fixtures are strategically placed to illuminate both the exterior approach and interior space effectively.

Safety mechanisms are another critical consideration when assessing compliance. Ensure that sensors are installed to detect any obstructions during operation and that emergency release handles are easily reachable without excessive stretching or bending.

Lastly, once you've identified areas needing improvement or modification, prioritize implementing necessary changes swiftly. Depending on your findings, this might involve engaging professional services to make structural modifications or upgrading existing components such as motors or control panels.

In conclusion, assessing your current garage door for ADA compliance involves understanding regulatory requirements, evaluating both physical attributes and operational functionalities, enhancing lighting conditions, and ensuring robust safety measures are in place. By following these steps diligently, you can help create an environment that is not only compliant but also welcoming and accessible to all individuals regardless of their abilities.



Common Permitting Processes for Garage Door Installation

Ensuring that your garage door is compliant with the Americans with Disabilities Act (ADA) is an important step toward creating an inclusive and accessible environment for everyone. While the ADA primarily focuses on public spaces, making modifications to a residential garage door can greatly enhance accessibility for individuals with disabilities. Upgrading or modifying your garage door not only ensures compliance but also demonstrates a commitment to inclusivity within your home.

The first step in this process is understanding the specific requirements set forth by the ADA regarding entryways and access points. For a garage door, this generally means ensuring that there is sufficient space and ease of operation for individuals who may have mobility challenges. One key aspect to consider is the width of the doorway; it should be wide enough to accommodate wheelchairs or other mobility devices comfortably. Typically, a minimum width of 36 inches is recommended, though wider entrances are preferable to provide ample room for maneuvering.

In addition to doorway width, the mechanism used for opening and closing the garage door must be evaluated. Traditional manual doors can pose significant challenges for individuals with limited strength or dexterity. Therefore, installing an automatic door opener is highly advisable. These systems allow for easy operation through remote controls or wall-mounted switches that can be positioned at accessible heights-usually between 15 and 48 inches from the floor-to ensure they are within reach of all users.

Another modification involves addressing any potential barriers at ground level. For instance, if there's a step leading into your garage, it might be necessary to install a ramp with a gentle slope that adheres to ADA guidelines-typically no steeper than a 1:12 ratio-in order to provide smooth access for wheelchairs or scooters.

Lighting is another crucial consideration when upgrading your garage door system for ADA compliance. Adequate lighting helps ensure safety and ease of use during times when natural light may not suffice, such as early mornings or late evenings.

Ensuring ADA Compliance with Your Garage Door - garage

- 1. chain drive
- 2. secondary school
- 3. Barack Obama

Installing motion-activated lights can offer convenience while enhancing visibility without requiring additional effort from users.

Beyond these physical adjustments, it's equally important to incorporate tactile features where possible. Braille signs near control panels or using textured surfaces around entry points can aid those with visual impairments in navigating safely and independently.

Ultimately, upgrading your garage door to meet ADA standards not only increases accessibility but also adds value by future-proofing your home against changing needs over time. As you plan these modifications, consulting with professionals who specialize in ADA compliance can provide valuable insights and ensure that all changes adhere strictly to legal requirements.

In conclusion, modifying your garage door system may seem like a daunting task initially; however, it represents an essential investment in inclusivity and accessibility that benefits everyone involved. By taking steps today towards meeting ADA standards, you open up opportunities tomorrow-for yourself as well as others who visit your home-and create an environment where independence thrives regardless of physical limitations.

A Guide to UL 325 Safety Standards for Garage Doors

Tips for Working with Inspectors and Compliance Officers

Ensuring ADA compliance with your garage door is not just a legal obligation but also a commitment to inclusivity and accessibility for all individuals, including those with disabilities. The Americans with Disabilities Act (ADA) sets forth guidelines that require commercial spaces to be accessible, and this extends to facilities such as garages. To achieve compliance, selecting the right products and professionals for the job is critical.

When it comes to choosing the appropriate garage door system, there are several factors to consider. First and foremost, the door must be easy to operate for all users. This often means opting for automatic doors equipped with sensors or remote controls that can be effortlessly manipulated by individuals with varying physical abilities. These systems should include features like low-resistance opening mechanisms and convenient handles or push-button operations at reachable heights. It's important to select products from reputable manufacturers who specialize in ADA-compliant solutions, ensuring that their designs meet or exceed regulatory standards.

The installation of these systems requires professional expertise. Hiring qualified professionals who are knowledgeable about ADA regulations is essential for ensuring compliance. These experts can provide valuable insights into not only meeting basic requirements but also optimizing accessibility based on specific needs. They will understand the nuances of proper clearance dimensions, appropriate signage placement, and other critical details that might otherwise be overlooked by someone less experienced.


Furthermore, working with professionals committed to ongoing education in ADA standards guarantees that your garage remains compliant as regulations evolve over time. They can offer maintenance services that ensure long-term functionality and adherence to updated guidelines.


In addition to installing compliant systems, it's also beneficial to consult with an accessibility consultant who can conduct a comprehensive assessment of your facility's overall accessibility. This holistic approach ensures that all aspects of access-beyond just the garage door-are addressed.

Ensuring ADA Compliance with Your Garage Door - Orland Square Mall

- 1. garage
- 2. Orland Square Mall
- 3. hammer

Ultimately, selecting the right products and professionals for achieving ADA compliance in your garage reflects a dedication to creating an inclusive environment for everyone. By prioritizing ease of use through thoughtful product selection and leveraging expert guidance during installation and maintenance processes, you not only adhere to legal obligations but also demonstrate a genuine commitment to societal inclusion.





Potential Consequences of Non-Compliance with Building Codes

Ensuring ADA compliance with your garage door is a critical aspect of making spaces accessible to all individuals, including those with disabilities. However, achieving this compliance can present several common challenges that require thoughtful solutions.

One major challenge in ensuring ADA compliance is understanding and interpreting the specific requirements outlined by the Americans with Disabilities Act. The standards are detailed and sometimes complex, covering aspects such as door width, opening force, and automation features. Garage doors often need to accommodate varying needs, including sufficient clearance for wheelchair access and easy operation for individuals with limited mobility or strength. Overcoming this challenge requires a thorough examination of the guidelines and possibly consulting professionals who specialize in ADA compliance to ensure every detail is covered.

Another challenge lies in retrofitting existing structures to meet current ADA standards. Many buildings were constructed before these regulations were established, meaning their garage doors may not be compliant without significant modifications. This can be both costly and logistically challenging, particularly if structural changes are needed. To address this issue, property owners should prioritize renovations based on the most impactful improvements first, such as installing automated door openers or adjusting thresholds for smoother transitions.

Cost constraints also pose a significant hurdle in achieving ADA compliance. Implementing necessary changes can be expensive, especially for small businesses or residential properties operating on tight budgets. To mitigate costs while still promoting accessibility, owners can explore financial aid options like grants or tax credits specifically designed to support ADA-related upgrades.

Technology integration serves as both a solution and a challenge when ensuring ADA-compliant garage doors. While advancements such as smart technology can greatly enhance accessibility

through voice commands or remote operation via smartphones, they also require technical know-how for proper installation and maintenance. Collaborating with experienced technicians conversant with both traditional construction methods and modern technological innovations can bridge this gap effectively.

Finally, securing consistent enforcement of ADA standards presents another obstacle since lack of awareness or oversight might lead to non-compliance over time. Regular training programs for staff involved in maintenance or management roles can help maintain an ongoing commitment to accessibility standards.

In conclusion, while there are numerous challenges associated with achieving ADA compliance for garage doors-ranging from understanding detailed regulations to managing costs-the solutions revolve around education, strategic planning, leveraging technology wisely, and seeking professional guidance where necessary. By addressing these challenges head-on through informed decisions and proactive measures, property owners not only fulfill legal obligations but also contribute positively toward creating inclusive environments that welcome everyone regardless of physical ability.

Ensuring ADA compliance for businesses and property owners is not just a legal obligation; it represents a commitment to accessibility, inclusivity, and broader societal participation. One often overlooked aspect of this compliance is the garage door. By maintaining ADA compliance for your garage door, you not only adhere to regulatory standards but also reap numerous benefits that enhance your business's reputation, operational efficiency, and customer satisfaction.

Firstly, ADA compliance demonstrates a business's dedication to inclusivity. A compliant garage door ensures that individuals with disabilities have equal access to your premises. This move towards inclusivity can significantly enhance your business's image in the community. Customers appreciate businesses that prioritize accessibility because it reflects an understanding of diverse needs and a commitment to serving everyone equally. In turn, this can lead to increased loyalty and positive word-of-mouth advertising as satisfied customers share their experiences with others.

Moreover, ensuring ADA compliance can expand your customer base. According to various studies, people with disabilities represent a significant portion of the market with considerable spending power. By making sure that every aspect of your business - including the garage door - is accessible, you open up opportunities to attract more customers who may have previously faced barriers when accessing non-compliant businesses.

From an operational standpoint, maintaining ADA compliance can also mitigate potential legal risks. Non-compliance can result in costly lawsuits or fines that could financially strain a business or property owner. By proactively ensuring that your garage doors meet ADA standards, you minimize the risk of incurring these penalties and demonstrate good faith efforts in adhering to federal regulations.

Additionally, proper maintenance of ADA-compliant garage doors contributes positively to overall safety and efficiency within a business environment. An accessible design means easy operation for all users, reducing the likelihood of accidents or malfunctions caused by incorrect handling or forced use by those unable to operate non-compliant systems effectively.

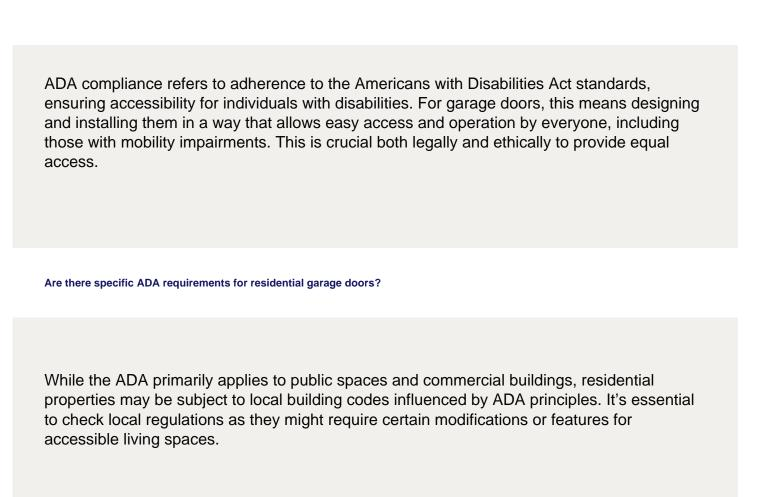
In conclusion, ensuring ADA compliance with your garage door is a wise investment for any business or property owner looking at long-term success and sustainability. Beyond fulfilling legal obligations, it fosters an inclusive atmosphere that welcomes all individuals while protecting against legal liabilities and enhancing overall operational safety. Businesses committed to maintaining high standards in accessibility are better positioned not just legally but ethically as leaders in community inclusion and social responsibility.

Check our other pages:

- Meeting Safety Regulations for Your Garage Door
- Recent Updates to Garage Door Regulations
- Navigating Local Building Codes for Garage Door Installation
- Common Building Code Violations in Garage Door Installations

Frequently Asked Questions

What is ADA compliance, and why is it important for garage doors?



What are some key features of an ADA-compliant garage door?

An ADA-compliant garage door should have accessible controls at a reachable height (typically no higher than 48 inches), smooth opening mechanisms, adequate space for wheelchair maneuverability (at least 32 inches of clear width), and safety sensors that prevent closing on obstacles.

How can I ensure my existing garage door meets ADA standards?

To ensure your existing garage door meets ADA standards, you might need modifications such as lowering control panels, adjusting sensor sensitivity, widening entry paths if possible, or installing automatic openers that can be operated easily by individuals with limited strength or mobility.

Do I need professional help to make my garage door ADA compliant?

While minor adjustments might be handled independently if youre skilled in home improvement tasks, consulting a professional familiar with ADA guidelines is recommended. They can assess your current setup accurately and suggest necessary changes while ensuring all legal requirements are met.

Ensuring ADA Compliance with Your Garage Door

Overhead Door Company of Joliet

Phone: +18157256077

City: Joliet

State: IL

Zip: 60436

Address: 48 Meadow Ave

Google Business Profile

Company Website: https://overheaddoorjoliet.com/

USEFUL LINKS

affordable garage door repair Orland Park

garage door opener repair

best garage door repair Orland Park

LATEST BLOGPOSTS		
<u>Sitemap</u>		
Privacy Policy		
About Us		
Follow us		